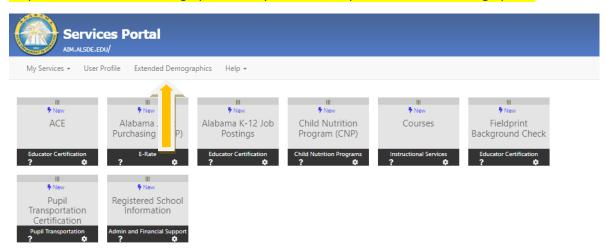
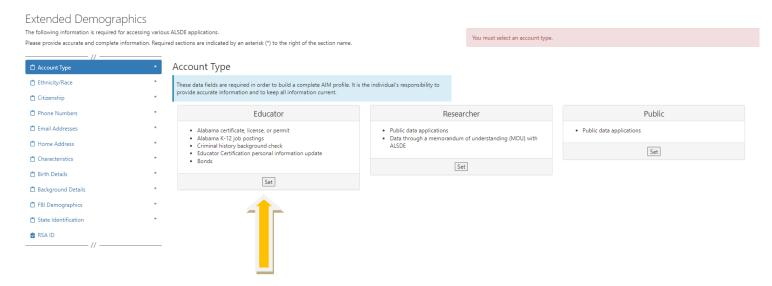
Step 1- Click Extended Demographics. Complete and/or update Extended Demographics.



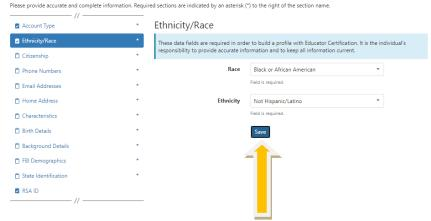
Step 2- Now you will need to complete Extended Demographics. The account type you will select is "Educator."



Step 3- Complete Extended Demographics, Ethnicity/Race. Click "Save" and Click "Continue to Citizenship."

Extended Demographics

The following information is required for accessing various ALSDE applications.





Step 4- Complete Extended Demographics, Citizenship. Click "Save" and Click "Continue to Phone Numbers."

Extended Demographics

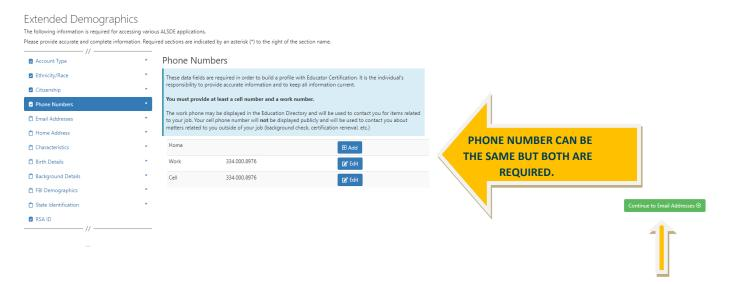
The following information is required for accessing various ALSDE applications.

Please provide accurate and complete information. Required sections are indicated by an asterisk (*) to the right of the section name.

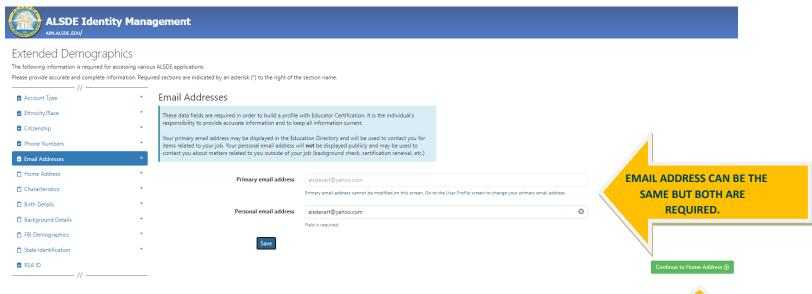




Step 5- Complete Extended Demographics, Phone Numbers. Click "Add or Edit" and Click "Continue to Email Addresses."



Step 6- Complete Extended Demographics, Email Addresses. Click "Save" and Click "Continue to Home Address."



Step 7- Complete Extended Demographics, Home Address. Click "Save" and Click "Continue to Characteristics."

The following information is required for accessing various ALSDE applications. Please provide accurate and complete information. Required sections are indicated by an asterisk (*) to the right of the section name. Home Address Account Type Ethnicity/Race These data fields are required in order to build a profile with Educator Certification. It is the individual's responsibility to provide accurate information and to keep all information current. Citizenship Home address is required. Phone Numbers 00000 Mickey Way Email Addresses Orlando, FL 08976 US: United States of America Home Address Characteristics **☑** Edit Birth Details 📋 Background Details 📋 FBI Demographics 🖺 State Identification RSA ID

Continue to Characteristics @

Step 8- Complete Extended Demographics, Characteristics. Click "Save" and Click "Continue to Birth Details."

Extended Demographics

Extended Demographics

The following information is required for accessing various ALSDE applications.

Please provide accurate and complete information. Required sections are indicated by an asterisk (*) to the right of the section name.

Account Type	*	Characteristics	
Ethnicity/Race		These data fields are required in order to build a profile with Educator Certification. It is the individual's	
Citizenship		responsibility to provide accurate information and to keep all information current.	
Phone Numbers		Eye Color	Black
Email Addresses	*		Field is required.
Home Address	*	Hair Color	Bald ▼
Characteristics Characteristics	*		Field is required.
Birth Details		Height (Feet)	5' - Five
Background Details			Field is required.
TBI Demographics		Height (Inches)	6" - Six ▼
🖺 State Identification	*		Field is required.
RSA ID		Weight (Pounds)	150
//			Field is required.
0			



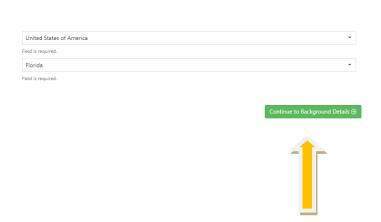


Step 9- Complete Extended Demographics, Birth Details. Click "Save" and Click "Continue to Background Details."

Extended Demographics The following information is required for accessing various ALSDE applications.

Please provide accurate and complete information. Required sections are indicated by an asterisk (*) to the right of the section name.

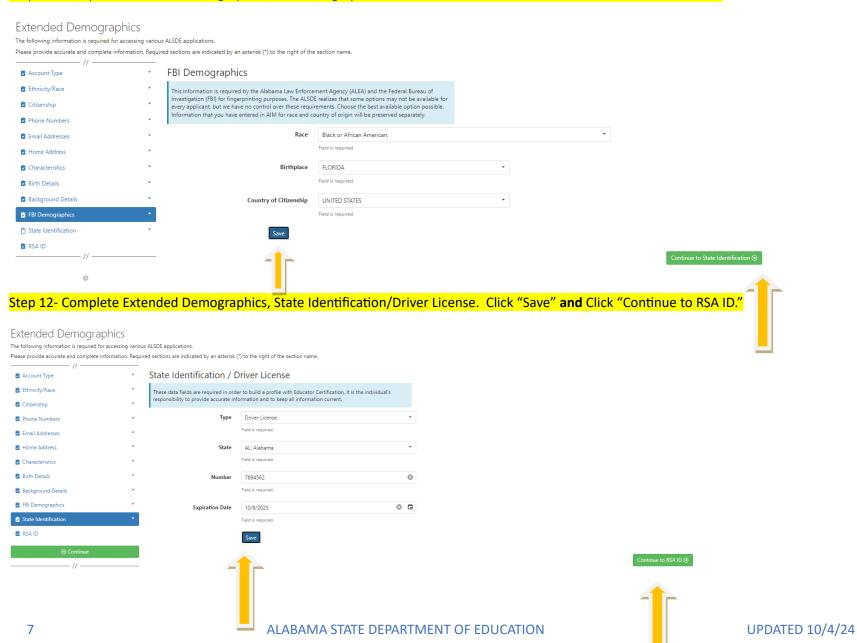




Step 10- Complete Extended Demographics, Background Details. Click "Save" and Click "Continue to Background Details."

Extended Demographics The following information is required for accessing various ALSDE applications. Please provide accurate and complete information. Required sections are indicated by an asterisk (*) to the right of the section name. Account Type **Background Details** Ethnicity/Race These data fields are required in order to build a profile with Educator Certification. It is the individual's responsibility to provide accurate information and to keep all information current. Phone Numbers You are applying for a Professional Educator Certificate, a Professional Leadership Certificate, Alternative Certificate, Career and Technical Certificate, or an Emergency Certificate. Email Addresses Authority: Ala. Code 16-22A-5(d) (1975) Home Address Certified or Licensed Applicant for Public Employment Characteristics You already hold a certification or license as an educator, school bus driver, substitute, or in Professional Leadership, and are seeking public employment in a new local public school system (including public charter Birth Details Authority: Ala. Code 16-22A-5(a) and (d) (1975) Background Details Substitute Teacher Licensure You are applying for a Substitute Teacher Licensure. State Identification Authority: Ala. Code 16-22A-5(d) (1975) RSA ID Non-Certified or Non-Licensed Applicant for Public or Nonpublic Employment You are seeking employment at a public or private school in a position that does not require you to hold any license or certification. Examples include but are not limited to the following: secretary, instructional aide, 0 custodian, lunchroom worker, bus aide, contractor, etc. This includes non-certified and non-licensed applicants for employment at public charter schools. Authority: Ala. Code 16-22A-5(a), (b), and (d) (1975) O School Bus Driver Certification You are applying for a School Bus Driver Certificate. Authority: Ala. Code 16-22A-5(d) (1975) Educator Preparation Program You attend an Alabama College or University and are seeking admission to an Educator Preparation Program. If you are enrolled in an Educator Preparation Program outside of Alabama, please do not continue this process. Contact the Alabama State Department of Education, Office of Educator Certification, for more information at (334) 694-4557. Authority: Ala. Code § 16-23-16.2 (1975) Alabama State Department of Education (Montgomery, AL) Field is required. Have you ever been convicted of or entered a plea of no contest to a felony or misdemeanor other than a minor traffic violation? Yes No Field is required.

Step 11- Complete Extended Demographics, FBI Demographics. Click "Save" and Click "Continue to State Identification."



Step 13- Complete Extended Demographics, RSA ID. Click "Save" and Click "Finished. Go to Services Portal."

Extended Demographics The following information is required for accessing various ALSDE applications. Please provide accurate and complete information. Required sections are indicated by an asterisk (*) to the right of the section name. * RSA ID Account Type Ethnicity/Race These data fields are required in order to build a profile with Educator Certification. It is the individual's responsibility to provide accurate information and to keep all information current. Citizenship Do you have a RSA ID? Phone Numbers Yes No Email Addresses Home Address Characteristics Birth Details Background Details FBI Demographics State Identification RSA ID

Step 14- You are finished. You have created an AIM account and have an ALSDE ID. Click ACE (location of tile may vary).

