Educator Preparation Institutional Report Card for Performance on Required Content Knowledge and Pedagogy Tests and

Responses to the First & Second Year Teacher Survey created by the Alabama Association of Colleges for Teacher Education for

Faulkner University

Administered by the Alabama State Department of Education

September 2024

Disclaimer:

Section I: Certificates Issued

The candidates presented as completers represent individuals who completed a program within the past 60 calendar months that applied for and received their professional certificate within the 2022-2023 academic year.

Section II: Assessment Pass Rates

The test takers in this section are those individuals who completed assessments during the 2022-2023 academic year. These individuals may be completers who were recommended for certification during this period; however, they may still be currently enrolled candidates in programs. The individuals listed as certified are not necessarily the same individuals listed in this section.

Section III: Survey Results

The program completers who did this survey are a part of the Alabama Teacher Mentoring Program (ATMP). The completers self-identify. They may be individuals who completed programs within any timeframe. The only requirement is that these individuals have less than two years of professional teaching experience.

Report Card and Survey Information

Educator Preparation Institutional Report Card Performance on Required Content Knowledge and Pedagogy

To earn an Alabama educator certificate, based on completion of a traditional approach, an applicant must complete an approved program with a prescribed grade point average (GPA) and meet assessment requirements. Prior to September 1, 2018, assessment requirements included a written test of pedagogical knowledge, Principles of Learning and Teaching (PLT), and Praxis content test specific to the teaching field or subject for which certification is sought. Effective September 1, 2018, edTPA, a performance assessment, replaced the PLT. No exceptions are made with regard to these requirements.

Response to the First & Second Year Teacher Survey created by the Alabama Association of Colleges for Teacher Education

Historically:

Alabama Association of Colleges for Teacher Education members developed a survey to be administered electronically to first-year teachers who, during the 2017-2018 school year, completed an Alabama State Board of education-approved undergraduate (Class B) or alternative master's degree (Class A) program leading to their first or initial Professional Educator Certificate. A companion survey was administered electronically to the employers of those first-year teachers.

Currently:

Data provided in this report include a summary of survey categories and the percentage of first and second year teachers who strongly agreed, agreed, disagreed that their program prepared them to teach successfully. The data also provide the percentage of employers who rated their first and second year teachers as teacher leader, effective teacher, or ineffective teacher.

Section I: Certificates Issued

Educator Preparation Institutional Report Card Performance on Required Content Knowledge and Pedagogy Faulkner University - Program Information

Program Approva College	l & Accreditation Accredited/Approved	Status		Total # of Certification Program Sum of Sum	
Faulkner University	Accredited	Yes		Class A	6
Faulkner University	Approved	Yes		Class B	15
				Total	21
Nationally Re	ecognized Program	ıs			
Concentration		Program	Recognized by		
No programs	recognized	Class A	Not Applicable		
No programs	recognized	Class B	Not Applicable		

Section II: Assessment Pass Rates

Performance on Required Content Knowledge and Pedagogy

Faulkner University - Bachelor's - Principle of Learning and Teaching

Recognized by

No programs recognized Not Applicable

* - Information not reported for less than five test takers

Nationally Recognized Programs

Program Concentration

Class B

of Class B Certificates Earned

15

Test Heading Subtest	Total Test	Passed	Passed	Passed	Passed	Passed	Passed
	Takers	After 1	After 1	After 2	After 2	After 3	After 3+
		Attempt	Attempts %	Attempts	Attempts %	Attempts %	Attempts

Program Approval & Accreditation

Accredited/Approved Status

Accredited	Yes
Approved	Yes

Performance on Required Content Knowledge and Pedagogy

Faulkner University - Bachelor's - NOT IN ED Praxis Content Tests

* - Information not reported for less than five test takers

of Class B Certificates Earned

15

Program Approval & Accreditation Accredited/Approved Status

Accredited	Yes
Approved	Yes

Test Heading	Subtest	Total Test Takers	Passed After 1 Attempt	Passed After 1 Attempts %	Passed After 2 Attempts	Passed After 2 Attempts %	Passed After 3+ Attempts	Passed After 3 Attempts %
Elementary Education	Multiple Subjects: Mathematics	9	5	56%	2	22%	2	22%
Elementary Education	Multiple Subjects: Science	9	5	56%	1	11%	3	33%
Elementary Education	Multiple Subjects: Social Studies	11	5	45%	2	18%	4	36%

Nationally Recognized Programs

Program Concentration Recognized by

Class B No programs recognized Not Applicable

Performance on Required Content Knowledge and Pedagogy

Faulkner University - Bachelor's - IN ED Praxis Content Tests

* - Information not reported for less than five test takers

of Class B Certificates Earned

15

Program Approval & Accreditation					
Accredited/Approved	Status				

Accredited	Yes
Approved	Yes

Test Heading	Subtest	Total Test Takers	Passed After 1 Attempt	Passed After 1 Attempts %	Passed After 2 Attempts	Passed After 2 Attempts %	Passed After 3+ Attempts	Passed After 3 Attempts %
Elementary Education	Teaching of Reading	9	5	56%	1	11%	3	33%
Health/Physical Education	Health/Physical Education	*	*	*	*	*	*	*

Nationally Recognized Programs

Program	Concentration	Recognized by
Class B	No programs recognized	Not Applicable

Performance on Required Content Knowledge and Pedagogy

Faulkner University - Bachelor's - Foundations of Reading

* - Information not reported for less than five test takers

of Class B Certificates Earned

15

Test Heading	Subtest	Total Test Takers	Passed After 1 Attempt	Passed After 1 Attempts %	Passed After 2 Attempts	Passed After 2 Attempts %	Passed After 3+ Attempts	Passed After 3 Attempts %
Foundations of Reading	Foundations of Reading	*	*	*	*	*	*	*

Nationally Recognized Programs

Program Concentration Recognized by

Class B No programs recognized Not Applicable

Program Approval & Accreditation Accredited/Approved Status

Accredited	Yes
Approved	Yes

Performance on Required Content Knowledge and Pedagogy

Faulkner University - Bachelor's - edTPA

* - Information not reported for less than five test takers

of Class B Certificates Earned

15

Test Heading	Subtest	Total Test Takers	Passed After 1 Attempt	Passed After 1 Attempts %	Passed After 2 Attempts	Passed After 2 Attempts %	Passed After 3+ Attempts	Passed After 3 Attempts %
Elementary Education	Elementary Education	11	10	91%	1	9%	0	0%
Health/Physical Education	Health/Physical Education	*	*	*	*	*	*	*

Nationally Recognized Programs

Program	Concentration	Recognized by
Class B	No programs recognized	Not Applicable

Program Approval & Accreditation Accredited/Approved Status

Accredited	Yes
Approved	Yes

Educator Preparation Institutional Report Card Performance on Required Content Knowledge and Pedagogy

Faulkner University - Master's - Principle of Learning and Teaching

* - Information not reported for less than five test takers

of Class A Certificates Earned

6

Test Heading	Subtest	Total Test	Passed	Passed	Passed	Passed	Passed	Passed
		Takers	After 1	After 1	After 2	After 2	After 3+	After 3
			Attempt	Attempts %	Attempts	Attempts %	Attempts	Attempts %

Program Approval & Accreditation

Accredited/Approved Status

Accredited	Yes
Approved	Yes

Nationally Recognized Programs

Program Concentration Recognized by

Class A No programs recognized Not Applicable

Performance on Required Content Knowledge and Pedagogy

Faulkner University - Master's - NOT IN ED Praxis Content Tests

* - Information not reported for less than five test takers

of Class A Certificates Earned

6

Test Heading	Subtest	Total Test Takers	Passed After 1 Attempt	Passed After 1 Attempts %	Passed After 2 Attempts	Passed After 2 Attempts %	Passed After 3+ Attempts	Passed After 3 Attempts %
Elementary Education	Multiple Subjects: Mathematics	6	6	100%	0	0%	0	0%
Elementary Education	Multiple Subjects: Science	6	6	100%	0	0%	0	0%
Elementary Education	Multiple Subjects: Social Studies	6	6	100%	0	0%	0	0%

Program Approval & Accreditation

Accredited/Approved Status

Accredited	Yes
Approved	Yes

Nationally Recognized Programs

Program Concentration Recognized by

Class A No programs recognized Not Applicable

Performance on Required Content Knowledge and Pedagogy

Faulkner University - Master's - IN ED Praxis Content Tests

* - Information not reported for less than five test takers

of Class A Certificates Earned

6

Test Heading	Subtest	Total Test Takers	Passed After 1 Attempt	Passed After 1 Attempts %	Passed After 2 Attempts	Passed After 2 Attempts %	Passed After 3+ Attempts	Passed After 3 Attempts %
Elementary Education	Multiple Subjects: Reading	*	*	*	*	*	*	*
Elementary Education	Teaching of Reading	5	5	100%	0	0%	0	0%

Program Approval & Accreditation Accredited/Approved Status

Accredited Yes
Approved Yes

Nationally Recognized Programs

Program	Concentration	Recognized by
Class A	No programs recognized	Not Applicable

Performance on Required Content Knowledge and Pedagogy

Faulkner University - Master's - Foundations of Reading

* - Information not reported for less than five test takers

of Class A Certificates Earned

6

Test Heading	Subtest	Total Test Takers	Passed After 1	Passed After 1	Passed After 2	Passed After 2	Passed After 3+	Passed After 3
			Attempt	Attempts %	Attempts	Attempts %	Attempts	Attempts %
Foundations of Reading	Foundations of Reading	*	*	*	*	*	*	*

Program Approval & Accreditation Accredited/Approved Status

Accredited	Yes
Approved	Yes

Nationally Recognized Programs

Program	Concentration	Recognized by
Class A	No programs recognized	Not Applicable

Performance on Required Content Knowledge and Pedagogy

Faulkner University - Master's - edTPA

Nationally Recognized Programs

Class A No programs recognized Not Applicable

Recognized by

Program Concentration

* - Information not reported for less than five test takers

of Class A Certificates Earned

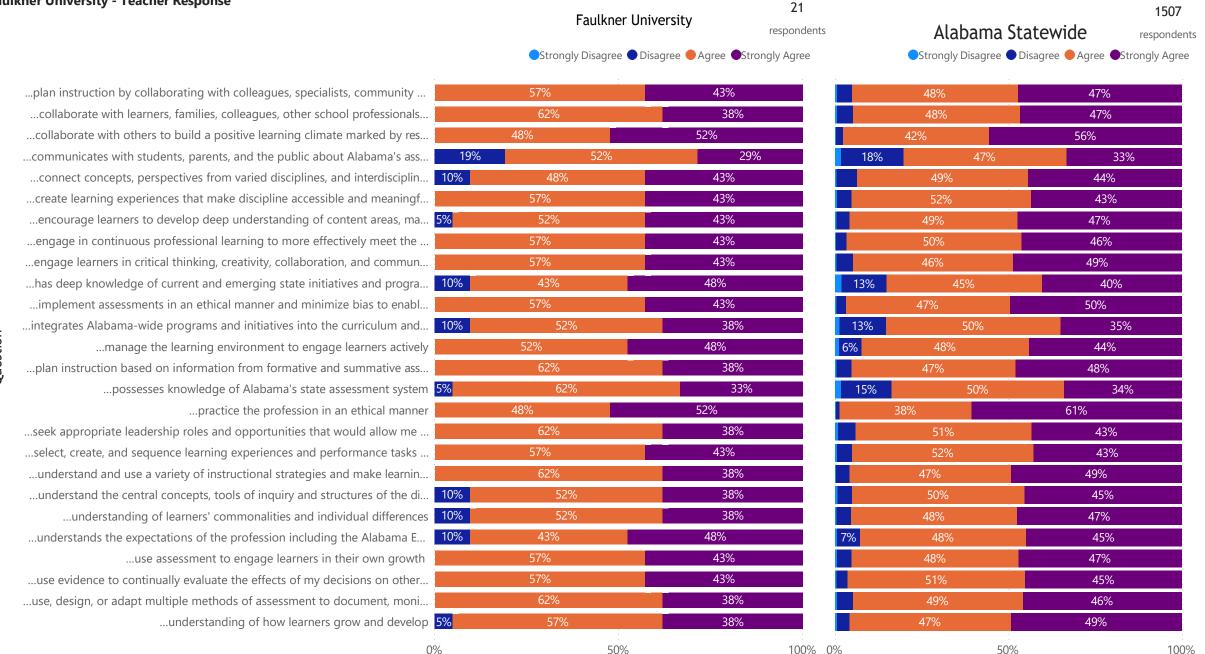
6

Test Heading	Subtest	Total Test	Passed	Passed	Passed	Passed	Passed	Passed
		Takers	After 1	After 1	After 2	After 2	After 3+	After 3
			Attempt	Attempts %	Attempts	Attempts %	Attempts	Attempts %
Elementary Education	Elementary Education	6	6	100%	0	0%	0	0%

Program Approval & Accreditation Accredited/Approved Status

Accredited	Yes
Approved	Yes

Section III: Survey Results



Olneffective Teac... ● Emerging Teac... ● Effective Teac... ● Teacher Lea... ● Ineffective Teacher ● Emerging Teacher ● Effective Teacher ● Teacher Leader 10% ...plan instruction by collaborating with colleagues, specialists, community ... 34% 52% 33% 10% ...collaborate with learners, families, colleagues, other school professionals... 10% 52% 10% 34% 35% 15% ...collaborate with others to build a positive learning climate marked by res... 27% 14% 27% 46% 7% 45% 7% ...communicates with students, parents, and the public about Alabama's ass... 7% 8% ...connect concepts, perspectives from varied disciplines, and interdisciplin... 42% 41% 9% 9% ...create learning experiences that make discipline accessible and meaningf... 39% 47% 38% 41% 8% 9% ...encourage learners to develop deep understanding of content areas, ma... 47% 40% 10% 32% 33% 10% ...engage in continuous professional learning to more effectively meet theengage learners in critical thinking, creativity, collaboration, and commun... 47% 7% 46% 8% 6% 49% 7% ...has deep knowledge of current and emerging state initiatives and progra... 5% 48% 31% 9% 10% ...implement assessments in an ethical manner and minimize bias to enabl... 57% 31% 57% 7% 7% ...integrates Alabama-wide programs and initiatives into the curriculum an... 43% 42% 47% 9% 10% ...manage the learning environment to engage learners actively 5% 36% 35% ...plans instruction based on information from formative and summative as... 39% 47% 9% 38% 9% 7% 43% 7% 44% 47% ...possesses knowledge of Alabama's state assessment system ...practice the profession in an ethical manner 20% 18% 19% 18% ...seek appropriate leadership roles and opportunities that would allow me... 42% 9% 41% 10% 7% 8% 43% 42% ...select, create, and sequence learning experiences and performance tasks ... 9% 10% ...understand and use a variety of instructional strategies and make learnin... 38% 37% 9% 9% 37% ...understand the central concepts, tools of inquiry and structures of the di... 36% 8% 42% 8% ...understanding of learners' commonalities and individual differences 43% 52% 8% 35% 9% ...understands the expectations of the profession including the Alabama E... 36% 8% 8% ...use assessment to engage learners in their own growth 41% 40% 40% 8% 39% 9% ...use evidence to continually evaluate the effects of my decisions on other... 8% 8% 41% 40% 47% ...use, design, or adapts multiple methods of assessment to document, mo...

50%

0%

Faulkner University

10

respondents

100% 0%

804

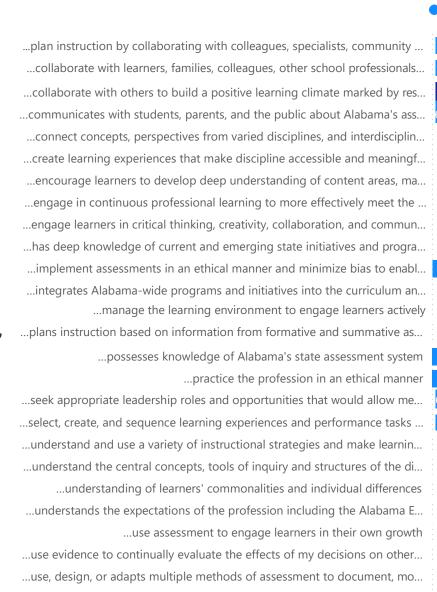
respondents

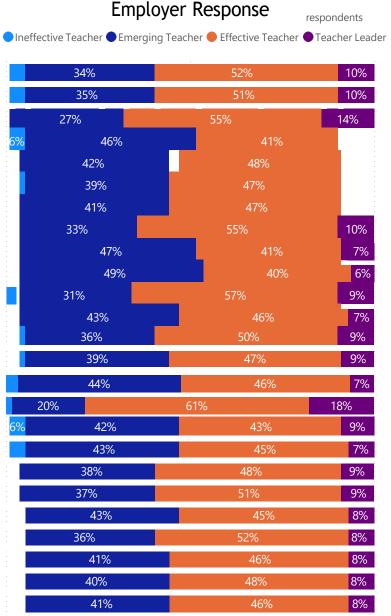
100%

Alabama Statewide

50%

Faulkner University - Employer and Teacher Responses

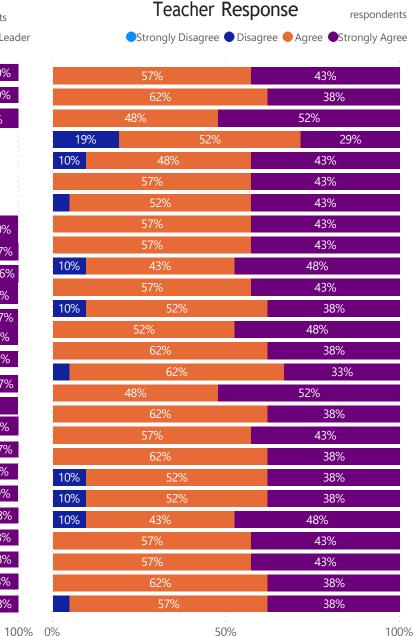




50%

0%

10



21